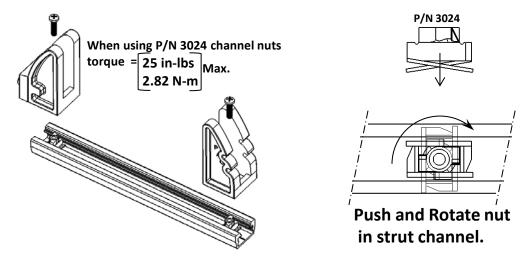
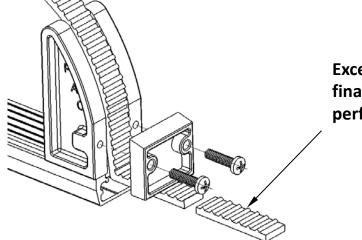


Bracket Adjustment

To adjust the module position, remove and reposition the channel nuts as shown.

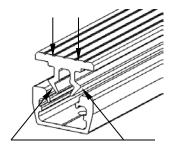


To set strap length, loosen clamp screws and adjust to suit application.



Excess strap length may be cut after final adjustments have been performed.

To insert channel cushion, center over strut and press in. Lubricate with a soap & water solution underside of channel cushion to assist in assembly.



APPLY SOAP AND WATER SOLUTION TO THESE AREAS TO FACILITATE INSTALLATION!