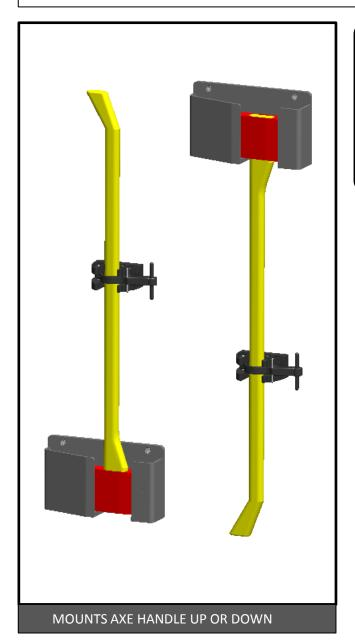
FLATHEAD AXE HANGER KIT P/N K5011 INSTALLATION INSTRUCTIONS

For additional assistance call 888-514-0083 between 8AM-5PM EST or email: info@pactoolmounts.com

CAUTION

To avoid the risk of personal injury, property damage or product damage, please use the included fasteners for mounting.

- * The bracket must be securely mounted to a stable surface and material.
- * When mounting bracket to PAC TRAC aluminum products P/N 7000, P/N 7020, P/N 7040, P/N 7050 with the included Trac Lok inserts P/N 7016, torque the screws to a maximum 15 in-lbs.
- * PAC recommends regular and frequent inspections to be certain of proper operation and installation.



STANDA	QTY	
P/N 20	%-20 x 1 S.S. S.S. Flat Head Screw	2
P/N 20	1/4-20 D69LN Nylon Locking Nut	4
	½-20 x 1 S.S. P/N 3017 S.S. Pan Head Screw	2

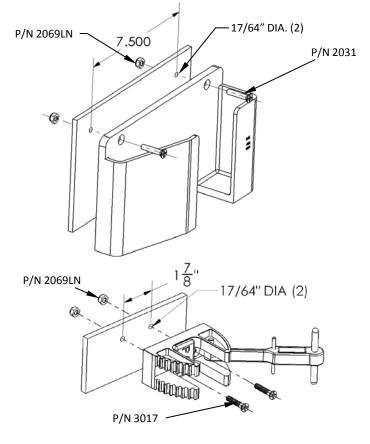


FIGURE 1
(Thru Mounting Method)

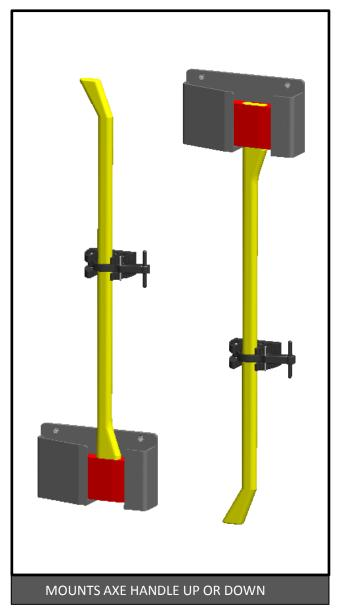
FLATHEAD AXE HANGER KIT - PT P/N K5011 INSTALLATION INSTRUCTIONS

For additional assistance call 888-514-0083 between 8AM-5PM EST or email: info@pactoolmounts.com

CAUTION

To avoid the risk of personal injury, property damage or product damage, please use the included fasteners for mounting.

- * The bracket must be securely mounted to a stable surface and material.
- * When mounting bracket to PAC TRAC aluminum products P/N 7000, P/N 7020, P/N 7040, P/N 7050 with the included Trac Lok inserts P/N 7016, torque the screws to a maximum 15 in-lbs.
- * PAC recommends regular and frequent inspections to be certain of proper operation and installation.



PAC TRA	QTY		
	P/N 2043	#10-24 x 1 S.S. Flat Head Screw	2
0	P/N 2054	#10 S.S. Washer	2
	P/N 7016	TRAC LOK INSERT	2

PAC TRAC MTG. HARDWARE			QTY
Communic	P/N 2046	#10-24 x 1 S.S. S.S. Pan Head Screw	2
	P/N 7016	TRAC LOK INSERT	2

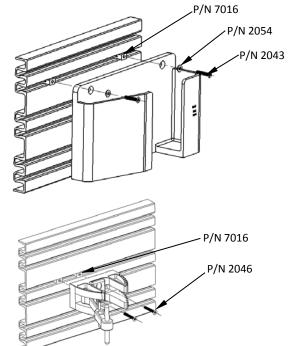


FIGURE 2 (PAC TRAC Mounting)